

Positive Thermal Coefficent

SMD1206 Series

Positive Thermal Coefficent - SMD1206 Series

Features

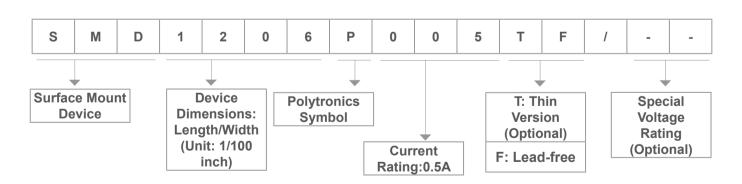
- 1. I(hold): 0.05~2A
- 2. RoHS compliant, lead-free and halogen-free
- 3. Fast response to fault currents
- 4. Low resistance
- 5. Low-profile
- 6. Compact design saves board space
- 7. Compatible with high temperature solders



Applications

- 1. USB peripherals
- 2. Disk drives
- 3. CD-ROMs
- 4. General electronics
- 5. Disk drives
- 6. Set-top-box and HDMI
- 7. Mobile Internet Device (MID)
- 8. PDAs / digital cameras
- 9. Game console port protection
- 10. Plug and play protection for motherboards and peripherals
- 11. Mobile phones battery and port protection

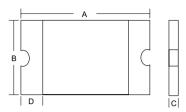
Product Name





Positive Thermal Coefficent - SMD1206 Series

Dimension



Type Number	Ihold Itrip	Maxin	num Vma	Vmax	Imay	nax P dmax	Rmin	R1max	Package	Package Dimensions (mm)							
	IIIOIU	inoid ittip	Time To	e To Trip						IIIIax	А		В		С		D
	А	А	Current A	Time s	Vdc	Α	W	Ω	Ω		min	max	min	max	min	max	min
SMD1206P005TF	0.05	0.15	0.25	1.5	60	100	0.4	3.6	50	1206	3	3.5	1.5	1.8	0.6	1.1	0.15
SMD1206P010TF	0.1	0.25	0.5	1	60	100	0.4	1.6	15	1206	3	3.5	1.5	1.8	0.6	1.1	0.15
SMD1206P020TF	0.2	0.46	8	0.08	30	100	0.6	0.35	2.5	1206	3	3.5	1.5	1.8	0.4	0.9	0.15
SMD1206P025TF	0.25	0.5	8	0.08	16	100	0.6	0.35	2.5	1206	3	3.5	1.5	1.8	0.4	0.9	0.15
SMD1206P035TF	0.35	0.75	8	0.1	6	100	0.6	0.25	1.3	1206	3	3.5	1.5	1.8	0.4	0.9	0.15
SMD1206P050TF	0.5	1	8	0.1	6	100	0.6	0.15	0.7	1206	3	3.5	1.5	1.8	0.35	0.85	0.15
SMD1206P050TF/13.2	0.5	1	8	0.1	13.2	100	0.6	0.15	0.7	1206	3	3.5	1.5	1.8	0.35	0.85	0.15
SMD1206P075TF	0.75	1.5	8	0.2	6	100	0.6	0.09	0.5	1206	3	3.5	1.5	1.8	0.3	0.8	0.15
SMD1206P075TF/13.2	0.75	1.5	8	0.2	13.2	100	0.6	0.09	0.5	1206	3	3.5	1.5	1.8	0.45	1.25	0.15
SMD1206P100TF	1	1.8	8	0.3	6	100	0.6	0.055	0.27	1206	3	3.5	1.5	1.8	0.4	0.8	0.15
SMD1206P110TF	1.1	2.2	8	0.3	6	100	0.8	0.04	0.18	1206	3	3.5	1.5	1.8	0.4	0.8	0.15
SMD1206P150TF	1.5	3	8	1	6	100	0.8	0.04	0.13	1206	3	3.5	1.5	1.8	0.5	1.2	0.15
SMD1206P200TF	2	3.5	8	1.5	6	100	0.8	0.018	0.08	1206	3	3.5	1.5	1.8	0.5	1.2	0.15

Vocabulary

Ihold = Hold current: maximum current device will pass without tripping in 23°C still air.

Itrip = Trip current: minimum current at which the device will trip in 23 °C still air.

Vmax = Maximum voltage device can withstand without damage at rated current (I max)

Imax = Maximum fault current device can withstand without damage at rated voltage (Vmax)

Pd typ = Typical power dissipated from device when in the tripped state at 23 °C still air.

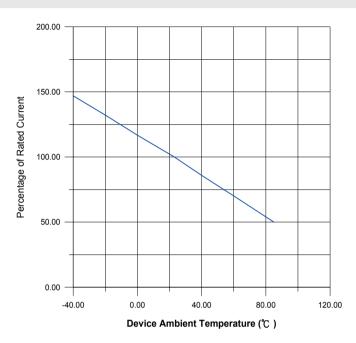
Rmin = Minimum resistance of device in initial (un-soldered) state.

R1max = Maximum resistance of device at 23 °C measured one hour after tripping or reflow soldering of 260 °C for 20 sec.

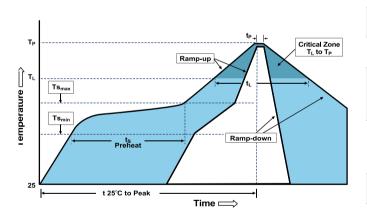


Positive Thermal Coefficent - SMD1206 Series

Thermal Derating Curve



Thermal Derating Chart



- $\cdot \text{Recommended reflow methods: IR, vapor phase oven, hot air oven, N2 environment for lead-free}$
- ·Recommended maximum paste thickness is 0.25mm (0.010 inch)
- $\cdot \mbox{Devices}$ can be cleaned using standard industry methods and solvents.

Note 1: All temperature refer to topside of the package, measured on the package body surface.

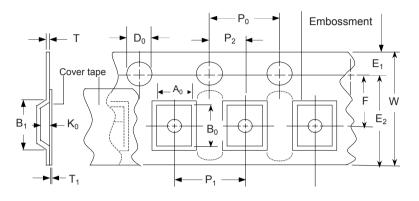
Note 2: If reflow temperatures exceed the recommended profile, devices may not meet the performance requirements.

Profile Feature	Pb-Free Assembly						
Average Ramp-Up Rate(Ts max to T p)	3°C/second mac.						
Preheat -Temperature Min(Ts min) -Temperature Max(Ts max) -Time(Ts min to Ts max)	150°C 200°C 60~180 seconds						
Time maintained above: -Temperature(TL) -Time(tL)	+217°C 60~150 seconds						
Peak Temperature(Tp)	260°C						
Ramp-Down Rate	6°C/second max.						
Time 25°C to Peak Temperature	8 minutes max						
Storage Condition	0°C~35°C,70%RH						

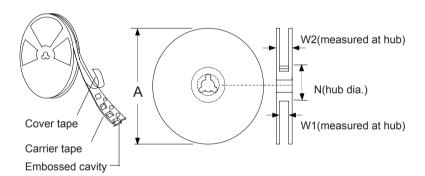
Positive Thermal Coefficent - SMD1206 Series

Tape And Reel Specifications (mm) EIA Tape Component Dimention

Governing Specifications	EIA 481-1						
W	12 ± 0.3						
Po	4.0 ± 0.10						
P1	8.0 ± 0.10						
P ₂	2.0± 0.05						
A ₀	3.5 ± 0.23						
Bo	5.1 ± 0.15						
B1max	5.9						
D ₀	1.5+0.1,-0						
F	5.5 ± 0.05						
E1	1.75 ± 0.10						
E2min	10.25 0.6 0.1						
Tmax							
T ₁ max							
K ₀	0.9 ± 0.15						
Leader min.	390						
Trailer min.	160						
Reel Dimensions							
A max	178						
N min.	60						
W1	12.4+20,-0.0						
W2max.	18.4						



EIA Reel Dimentions



Storage And Handling

- Storage conditions: 40°C max, 70% R.H.
- Devices may not meet specified performance if storage conditions are exceeded.

Positive Thermal Coefficent - SMD1206 Series

Thermal Derating Chart

Part Numberr	-40°C	-20℃	0℃	23℃	40℃	50 ℃	60℃	70℃	85℃
SMD1206P010TF	0.14	0.33	0.115	0.1	0.085	0.08	0.07	0.06	0.05
SMD1206P020TF	0.28	0.25	0.23	0.20	0.17	0.15	0.14	0.12	0.09
SMD1206P025TF	0.37	0.33	0.29	0.25	0.22	0.20	0.17	0.15	0.12
SMD1206P035TF/16	0.50	0.45	0.40	0.35	0.30	0.27	0.24	0.21	0.15
SMD1206P050TF	0.71	0.64	0.57	0.50	0.42	0.39	0.35	0.31	0.25
SMD1206P050TF/15	0.71	0.64	0.57	0.50	0.42	0.39	0.35	0.31	0.25
SMD1206P075TFT	1.14	1.01	0.88	0.75	0.65	0.59	0.54	0.49	0.41
SMD1206P075TF/13.2	1.14	1.01	0.88	0.75	0.65	0.59	0.54	0.49	0.41
SMD1206P110TFT	1.64	1.46	1.30	1.10	0.92	0.83	0.80	0.65	0.52
SMD1206P150TFT	2.20	1.99	1.77	1.50	1.34	1.23	1.10	1.01	0.84
SMD1206P175TF	2.50	2.25	2.00	1.75	1.55	1.45	1.35	1.25	1.10
SMD1206P200TF	2.60	2.44	2.35	2.00	1.78	1.67	1.50	1.45	1.10

Warehouse Storage Conditions of Products

- Storage Conditions:
- 1. Storage Temperature: -10°C~+40°C
- 2. Relative Humidity:≤75%RH
- 3. Keep away from corrosive atmosphere and sunlight.
- Period of Storage: 1 year

RuiLongYuan Electronics Co., Ltd.

- Reproducing and modifying information of the document is prohibited without permission from Ruilongyuan International Inc.
- Ruilongyuan International Inc. reserves the rights to make changes of the content herein the document anytime without notification. Please refer to our website for the latest document.
- Ruilongyuan International Inc. disclaims any and all liability arising out of the application or use of any product including damages incidentally and consequentially occurred.
- Ruilongyuan International Inc. does not assume any and all implied warranties, including warranties of fitness for particular purpose, non-infringement and merchantability.
- Applications shown on the herein document are examples of standard use and operation. Customers are responsible
 in comprehending the suitable use in particular applications. Ruilongyuan International Inc. makes no representation or
 warranty that such applications will be suitable for the specified use without further testing or modification.
- The products shown herein are not designed and authorized for equipments requiring high level of reliability or relating to human life and for any applications concerning life-saving or life-sustaining, such as medical instruments, transportation equipment, aerospace machinery et cetera. Customers using or selling these products for use in such applications do so at their own risk and agree to fullyindemnify Ruilongyuan International Inc. for any damages resulting from such improper use or sale.

